

#### LITHIUM PRIMARY BATTERY



Cell size references:UM1,R20,D

#### Electrical characteristics

(Stored for one year or less)

Normina capacity
 (At1mA,+25℃,2.0V cut off)

14000mAh

Rated voltage

3.6V

Max. recommended continuous current
 Current value is determind to be the level at which of the nominal capacity is obtained with an end voltage of 2.0V at +25°C

2000 mA

Max. Pulse current

3000mA

Storage(recommended max.temperature)

30℃

Operating temperature rang

-55℃ ~+85℃

Weight(approx)

118g

#### WARNING:

Fire, explosion and severe burn hazard. Do not recharge, crush disassamble heat above  $100\,^\circ\!\!\mathrm{C}$  , incinerate or expose contents to water.

# ER34615M 3.6V14000mAh

lithium-thionyl chloride batteries

#### Key features

- High and stable operating voltage
- Low self-discharge rate
  Less than 1% after 1 year ofstorage at +20°C
- Stainless steel container
- Hermetic glass-to-metal sealing
- Non-flammable electrolyte
- Compliant with IEC 86-4 safety standard
- Non-restricted for transport

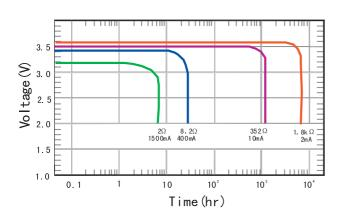
### Main applications

- TPMS
- Alarms and security system
- Memory back-up
- Ttracking system
- Automotive electronics
- Professinal electronics
- Computer real-time clocks

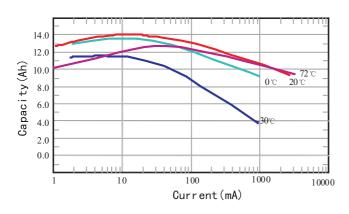
•••••

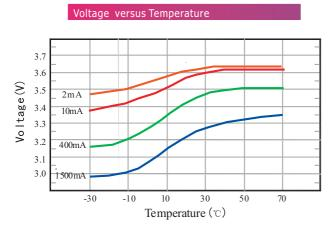


### Typical discharge profiles at 25°C



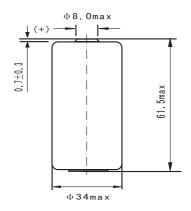
### Capacity versus Current





# ER34615M

# lithium-thionyl chloride batteries



### Dimensions in mm

Available Terminations	
-/P	Axial Pin
-/T /PT2	Radial Pin
-/PT /TP	Polarized Tab

# Stroage characteristics

