

(Traction force 1000 N)



Sectional and upand-over garage doors up to 16 m<sup>2</sup>

Speed 0,20 m/s



#### 100TSKY1-B

NEW

DC garage operator (traction force 1000 N) for sectional and upand-over garage doors. Complete with built-in control unit with BUS technology included.



Accessories for **TSKY** series Page 138



Further accessories: Transmitters page 234 Photocells page 239 Flashing lights page 242



SERVIACOM PROACCESS - 4, allée des Sorbiers - Nancy Porte Sud - Site des Erables - 54180 HEILLECOURT Tél. : 03.83.17.08.08 - Fax : 03.83.17.08.09 - HotLine : 0890 031 115 - info@serviacom.fr - www.serviacom.fr



#### **FEATURES:**

- residential use
- traction force 1000 N
- · low voltage DC garage door opener
- optical encoder technology
- electronic control unit with built-in radio receiver
- built-in battery charger
- manual release mechanism

#### **PROS:**

- higher torque
- ideal for large garage doors
- in accordance with EN 12453 standards
- intensive use
- 90° installation of the motor unit possible thanks to the adjusting head of the operator
- pre-programmed electronic control unit
- exclusive "push & flip" opening system
- auto-learning of the door stroke through magnetic encoder



#### **POSSIBILITY OF 90°** INSTALLATION

To make up for the lack of space, the motor can be installed turned by 90° (right or left) with respect to the rail.



#### FAST AND EASY INSTALLATION

The rail group, already mounted with belt driven or chain, is completely independent from the gearmotor. You will only need to plug the motor itself on the rail.



#### **AUTOMATION UNDER** CONTROL

The magnetic encoder allows the limit switch control and the obstacle detection. The 433.92 MHz radio receiver (stores up to 30 transmitters with "Rolling Code" technology – can not be cloned) and the 2-channel transmitter complete the standard kit.

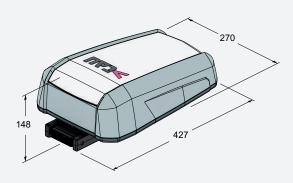


#### **TAMPER-PROOF SYSTEM** (Optional)

The anti-lift device is operating in mechanical way, so, even without power supply, is automatically activated when there is an outside intrusion attempt. (150AETSKY).

#### **TECHNICAL DRAWINGS**

Technical features	TSKY1-B
Power supply	230 V AC (50 - 60 Hz)
Motor power supply	24 V DC
Open circuit voltage	1,5 A
Power rating	300 W
Max. operating speed	0,20 m/s
Duty cycle	100 %
Operating temperature	-20° C ÷ +55° C
Motor thermal protection	-
Degree of protection IP	IP 40
Traction force	1000 N
Electronic control unit	K995MA-S







## Up to 1000 N

# Belt drive rail kit



# **T-SKYKIT1BB**

Complete kit with DC gearmotor (traction force 1000 N) for sectional doors and up-and-over doors

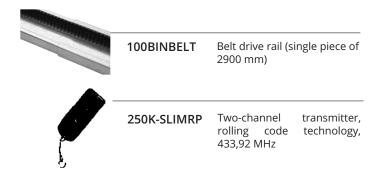
#### Accessories included in the kit:



# T-SKYKIT1BB3

Complete kit with DC gearmotor (traction force 1000 N) for sectional doors and up-and-over doors

#### Accessories included in the kit:





# Chain drive rail kit



# T-SKYKIT1BC

Complete kit with DC gearmotor (traction force 1000 N) for sectional doors and up-and-over doors

of 2900 mm)

Two-channel

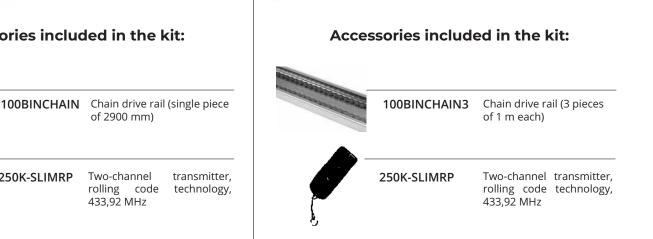
433,92 MHz

rolling code

Accessories included in the kit:

# T-SKYKIT1BC3

Complete kit with DC gearmotor (traction force 1000 N) for sectional doors and up-and-over doors





SERVIACOM PROACCESS - 4, allée des Sorbiers - Nancy Porte Sud - Site des Erables - 54180 HEILLECOURT Tél. : 03.83.17.08.08 - Fax : 03.83.17.08.09 - HotLine : 0890 031 115 - info@serviacom.fr - www.serviacom.fr

# ACCESSORIES

# ASSEMBLY ACCESSORIES

### **Belt drive rail**



**100BINBELT** Belt drive rail (single piece of 2900 mm)

100BINBELT3 Belt drive rail (3 pieces of 1 m each)

100BINBELT350 Belt drive rail (single piece of 3500 mm)

100BINBELT4

4000 mm)

NEW Belt drive rail (single piece of

NEW

**Chain drive rail** 

**100BINCHAIN** Chain drive rail (single piece of 2900 mm)

100BINCHAIN3 Chain drive rail (3 pieces of 1 m each)

100BINCHAIN350 Chain drive rail (single piece of 3500 mm)

NEW

NEW

100BINCHAIN4 Chain drive rail (single piece of 4000 mm)

**100PROC** 1 m extension chain drive rail



**100PROB** 1 m extension belt drive rail



# COMMON ACCESSORIES



**100BANT** Adapter for up-and-over garage doors



**150AETSKY** Anti-burglary system



**100BINSUPP** Set of additional fixing brackets



150SE External release system to be used together with existing handle. Can be combined with: 100BANT

Wall-mounted white led

flashing light with BUS

NEW

900CUBEBUS

technology



150SETSKY External emergency release for sectional door

Set of surface mount in-

frared safety photocells, 12/24 V with BUS techno-

900OPTICBUS

logy

NEW

250T-CONNECT NEW Ethernet + Wi-Fi device - to enable through Tau Open application, the use of the smartphone remotely, to open/close and check the status of the gate



200T-CHARGE NEW Battery and battery char-

Cable digital keyboard with

BUS signal transmission to be connected directly to

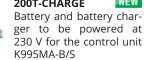


NEW 300TKEYBUS Die-cast aluminium key switch with BUS technology



NEW 200SWITCHBUS Connection interface for open/close/stop keys with BUS technology





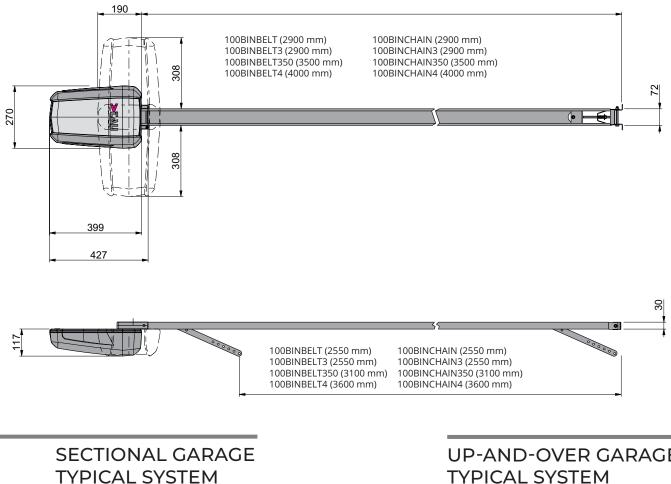
300TCODEBUS

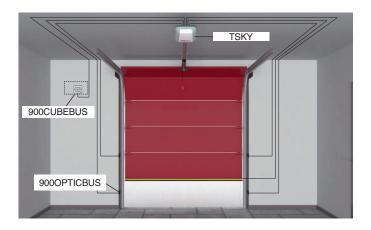
the control unit



SERVIACOM PROACCESS - 4, allée des Sorbiers - Nancy Porte Sud - Site des Erables - 54180 HEILLECOURT Tél. : 03.83.17.08.08 - Fax : 03.83.17.08.09 - HotLine : 0890 031 115 - info@serviacom.fr - www.serviacom.fr

# **TECHNICAL DRAWINGS**





# **UP-AND-OVER GARAGE TYPICAL SYSTEM**

