

JEC Truck pump JTP

Description

The JTP Rotary Lobe Pumps are designed for lorry and truck use with better capacity, higher pressure and incredible better performance with a variety of viscosities. This allows faster loading and unloading of the tanker.

Your benefits

- → High cleanable thanks to a unique sealing system
- → A surface quality Ra <0.6 µm and minimal dead space in the sealing area.
- → Wetted parts made of stainless steel 316L.
- Front-accessible seals allow easier and faster maintenance without disassembling the pump housing.

Technical details

Max. flow	1141 I/min	Max. viscosity	100.000 mPas
Max. pressure	15 bar	Temperature range	-10 up to +150 °C
Max. rotation speed	700 rpm	Surface finish	Ra 0,6 μm
Connections	DIN, ISO, Tri-Clamp, SMS, Flange	Certificats	3A, EHEDG, FDA, EC 1935/2004, ATEX

Summary

Size	Model	Flow (rpm min-1)	Standard connections (mm)	Max. pressure (bar)	Max. rotation speed (rpm)
200	JTP220-078-15	0,78	50	15	700
	JTP230-107-10	1,07	76	10	700
300	JLT330-1116-12	1,16	76	12	700
	JTP330-116-12	1,16	76	12	700
	JTP340-163-08	1,63	100	8	700



009-VR-19_Datasheets_JEC_JTP_UK(uk)

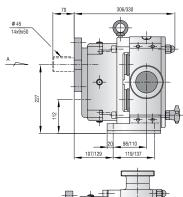


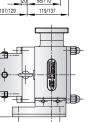


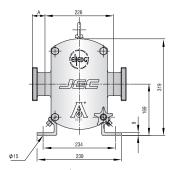
JEC Truck pump JTP

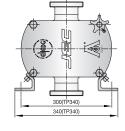
Dimensions

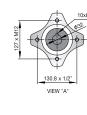
JTP330/340



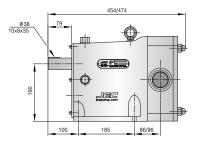


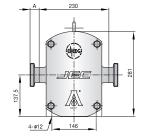




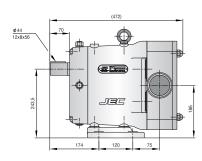


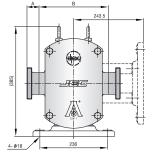
JTP220/230





ZLT330





All dimensions in mm (dimensions are approx. values)





