

Microflow Liquid Chromatography Mass Spectrometry System





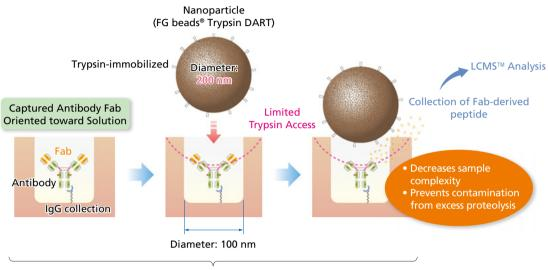
Micro: Above and Beyond Nano

The **High Sensitivity** You Expect from a Low Flow System with the **Ruggedness of HPLC** Covering the **Complete Range** from Micro to Semi-Micro



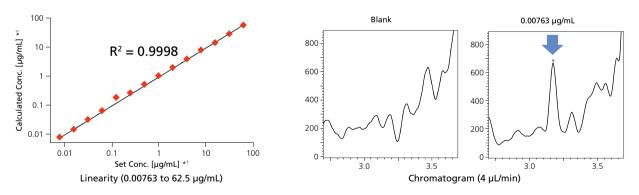
Monoclonal Antibody Bioanalysis —Nexera[™] Mikros and nSMOL[™] Antibody BA Kit—

nSMOL (nano-surface and molecular orientation limited proteolysis) is a proprietary, ground-breaking process that enables selective proteolysis of the Fab region of antibodies using trypsin-immobilized nanoparticles. Fab-derived peptides are quantified via MRM measurement on a high-sensitivity mass spectrometer. The Nexera Mikros system achieved signal intensities 12 times higher than with conventional flow rates, with a corresponding lower limit of detection of 0.025 µg/mL and good linearity. The Nexera Mikros system is ideal for low-level quantitation of peptides by LCMS.



Immunoglobulin collection resin

The following is an example of antibody drug analysis in plasma. The plasma spiked with trastuzumab was pretreated using nSMOL Antibody BA Kit. In the analysis of signature peptides deriving from trastuzumab, Nexera Mikros provides a dynamic range of $0.00763 - 62.5 \mu g/mL$, good linearity with R² > 0.99, and excellent accuracy of 101.0% (average).



The intra-day reproducibility of this trastuzumab-derived-peptide analysis is summarized in the table below. These results show an excellent reproducibility, with both of accuracy and precision within 20 % at LLOQ and within 15 % even at other concentrations.

Concentration Setting	QC se	et 1 *2	QC set 2 *2		
(µg/mL)	Accuracy	Repeatability	Accuracy	Repeatability	
0.00763	97.1%	5.69%	100%	11.3%	
0.0229	102%	6.68%	101%	2.84%	
5.86	106%	2.67%	99.4%	3.12%	
50.0	94%	6.36%	91.7%	7.23%	

Intra-Day Reproducibility Evaluation Results from QC Samples

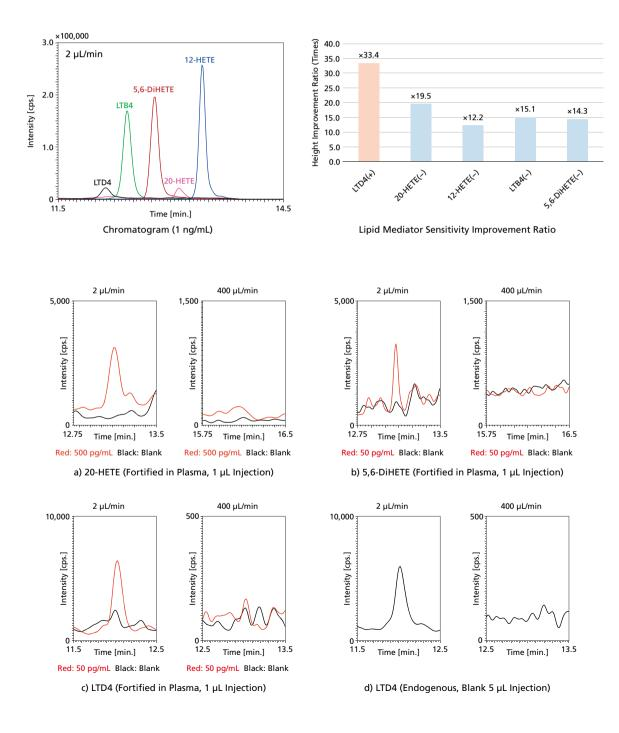
*1: This curve is drawn on logarithmic scale.

*2: QC sets 1 and 2 were analyzed over a 2-day period, with each set of concentrations analyzed five times.

High Sensitivity Analysis of Lipid Mediators

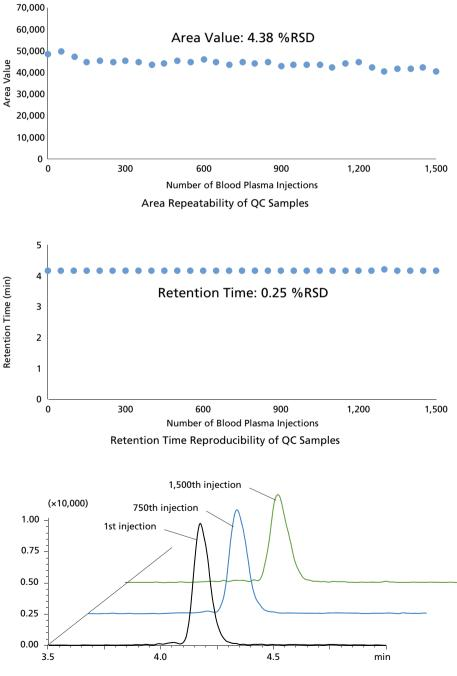
Lipid mediators are bioactive lipids produced in trace quantities in biological body. They are deeply involved in allergic reactions and inflammatory responses. In inflammatory processes, multiple lipid mediators are mutually correlated, and the inflammatory induction or regression reaction is facilitated by the induction or termination of their production. In these processes, a high sensitivity analysis is required in order to correctly evaluate lipid mediators, as their concentrations in biological body fluctuate significantly.

The analysis data shown below is representative for five standard lipid mediators, including leukotriene and HETE. Micro-flow conditions produce a 10-fold increase in sensitivity compared to semi-micro flow rates in both positive and negative mode. Also presented are results for a) 20-HETE, b) 5,6-DiHETE, and c) LTD4, which were spiked in plasma from a trace quantity (50 fg) standard product, as well as d) intrinsic LTD4 in plasma. The lipid mediators a), b), and c) spiked in plasma were confirmed at micro flow rates.



Realize the Benefits of Microflow While Enjoying the Ruggedness and Reliability of HPLC

The Nexera Mikros system delivers the improvements you expect from a low-flow system with the ruggedness of HPLC. A plasma blank was protein precipitated, diluted (3x), and injected 1,500 times consecutively. During the consecutive injections, QC sample (40 ppt of nortriptyline) was injected once every 50 injections of plasma blank. Peak areas and retention times of QC sample are plotted below. With 4.38% RSD area repeatability and 0.25% RSD retention time stability, extremely stable operation was demonstrated, without loss of peak shape common in high-throughput analyses of complex matrices. *Results obtained under our application conditions.



Chromatograms from 1st, 750th, and 1,500th Injections

5

Robust and Easy-to-Use Microflow ESI Source

Micro-ESI 8060 + CTO-Mikros

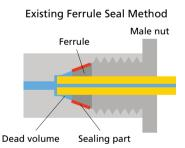


Shimadzu's Micro-ESI LCMS source has been designed for optimal sensitivity and ease of use. An X–Y adjustable stage and viewing camera allow for easy ESI spray needle adjustment. The column oven is mounted on the LCMS to minimize the volume between the exit of the column and the ESI needle. The Micro-ESI probe also features an ESI spray angle optimized for micro flow rates, and is compatible with LCMS-8045/8050/8060 systems.

Mounted to the Micro-ESI source is the CTO-Mikros column oven. Stable column temperature, essential to retention time reproducibility, is ensured and columns up to 150 mm in length can be accommodated. To preserve the optimal source adjustment, the CTO-Mikros features an innovative snap-in column locking system, the UF-Link.

UF-Link[™]: Easy, Dependable Column Installation

When using microflow rates, even the smallest of dead volumes can cause significant diffusion and lead to loss of peak shape and sensitivity. Shimadzu's UF-Link allows any user to correctly install a microflow column without disrupting the ESI spray needle position. A sure-sealing adapter allows the column to lock into the oven and make a zero-dead volume connection with the ESI needle. Any column up to 150 mm in length with standard fittings can be accommodated.



Zero Dead Volume Seal Adapter

Connection Procedure



 Attach the adapter to the column.
Standard threads on the adapter make it compatible with a wide variety of columns.



(2) Place the column in the UF-Link mechanism inside the oven.



(3) Complete the connection by swinging over the lever.

LC-Mikros: Innovative Microflow Pump Design



Shimadzu LC pumps are the industry standard for long life and high performance. The LC-Mikros solvent delivery pump has completely new direct-drive engineering to deliver micro to semi-micro flow rates ranging from 1 to 500 µL/min. UHPLC system pressure tolerance of 80 MPa (11,600 psi) allows the use of every column type. The LC-Mikros pump is designed for microflow gradient elution, even at low percentages. In the example below, excellent gradient stability is shown using mobile phase compositions ranging from 1% to 90%. The LC-Mikros delivers stable retention times essential to the chromatographer.

	Average Standard Retention Time Deviation		RSD
Gly-Tyr	5.31	0.009	0.16%
Val-Tyr-Val	7.97	0.006	0.07%
Angiotensin II	9.32	0.015	0.16%
Leu enkephalin	9.71	0.011	0.11%
Met enkephalin	10.5	0.012	0.11%

Flowrate: 5 µL/min Column: Shim-pack™ MC C18 (0.3 mm I.D. × 150 mm)

*Obtained under our specified conditions.

_	Time (min)	1	11	11.1	13	13.1	25
_	Concentration B	1%	40%	90%	90%	1%	1%

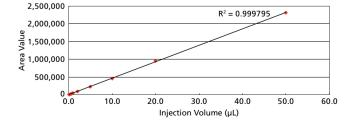
SIL-30AC: Low-Volume Direct Injection Autosampler



The SIL-30AC autosampler delivers you excellent accuracy and reproducibility as well as extremely low carry-over. Its injection volume ranges from 0.1 to 50 μ L and your precious sample has never wasted due to the total injection method SIL-30AC adapted.

It contributes to produce highly accurate results even if you had to use low injection volume (less than 1 µL). In case of micro flow rate with narrow column, optimum injection volume also gets lowered. It is also difficult to increase the injection volume, especially, if you would use a sample solvent with high elution power. In this case, sample must be diluted to weaken the sample solvents. Highly accurate micro volume injection capability of SIL-30AC allows you to use samples with high organic solvent contents without dilution.

System volume and gradient delay are minimized with the newly developed "programmable loop cut-off mechanism," which automatically diverts the sample loop from the flow line using a high-pressure valve as soon as the sample in needle is drained. This is extremely important in minimizing microflow analysis run times.



Injection Volume (µL)	Repeatability $(n = 6)$	jection ume (µL)	Repeatability $(n = 6)$
0.1	0.67%	2	0.09%
0.2	0.32%	5	0.05%
0.5	0.26%	10	0.05%
0.7	0.14%	20	0.04%
1	0.11%	50	0.03%

Injection Repeatability (Actual Values)

►

System Configuration Options

Direct Injection System



Ideal for sample volume-limited analyses. This system provides rapid and highly sensitive micro LCMS analysis without sample loss.

Trap and Elute System



Ideal for analyses with larger injection volumes or when some degree of sample cleanup is desirable.

Make-Up Flow System



The addition of a post-column make-up flow pump allows mobile phase modifiers to be added to ensure the highest ionization efficiency in the MS source.

Nexera, nSMOL, LCMS, UF-Link and Shim-pack are trademarks of Shimadzu Corporation. FG beads is a registered trademark of Tamagawa Seiki Co., Ltd. and National University Corporation Tokyo Institute of Technology.



Shimadzu Corporation www.shimadzu.com/an/

For Research Use Only. Not for use in diagnostic procedures. This publication may contain references to products that are not available in your country. Please contact us to check the availability of these

This publication may contain references to products that are not available in your country. Prease contact to to check the availability of these products in your country. Company names, products/service names and logos used in this publication are trademarks and trade names of Shimadzu Corporation, its subsidiaries or its affiliates, whether or not they are used with trademark symbol "TM" or "®". Third-party trademarks and trade names may be used in this publication to refer to either the entities or their products/services, whether or not they are used with trademark symbol "TM" or "®". Shimadzu disclaims any proprietary interest in trademarks and trade names other than its own.

The contents of this publication are provided to you "as is" without warranty of any kind, and are subject to change without notice. Shimadzu does not assume any responsibility or liability for any damage, whether direct or indirect, relating to the use of this publication.