

We safeguard your raw materials



Silo portfolio

We meet every **customer need**, offering lucrative and **lifelong reliable** bulk storage **solutions**.



WORLDWIDE

- Local dealers
- Customer adaptations
- Price from € 659
- High-quality service



JUST IN TIME

- Flexible production
- Certified steel
- Statical calculations
- CE-documentation



COMPACT KIT

- Best low freight costs
- Mounting: 2 men 2 days
- Heat-treated wooden box
- Language-neutral assembly instructions



MODULAR SILOS

- Complete solutions
- Large capacities
- Optimum use of space
- From 0,14m³ to 91m³

BM Silo story - 50 years of expertise

BM Silo embodies a successful story which started with handcrafted high-quality silos. Today, with a fully automated production line, BM Silo meets every customer's needs, offering lucrative and lifelong reliable bulk storage solutions. BM Silo was founded in 1965, in the small town Tvis, in Denmark. As a family-owned company, BM Silo began to export silos to Scandinavia and Germany in 1970 growing into a global company that today exports to satisfied customers worldwide. BM's silos can store almost all types of dry materials such as grain, powder, coffee, granules, pellets and animal feedstuff etc. All silos are made from certified steel and are designed based on Eurocodes 1998-1 statically calculation, ATEX & CE marking and EN1090 certification.

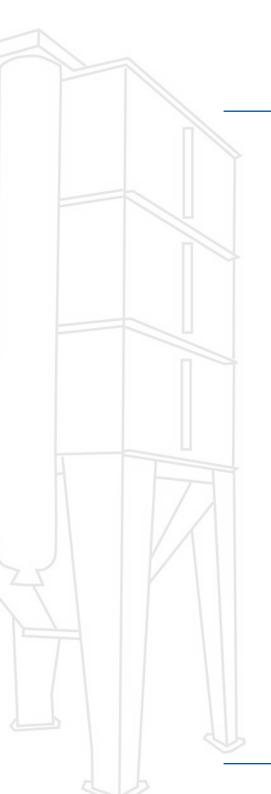


Table of content

Agro silo

Modular silo

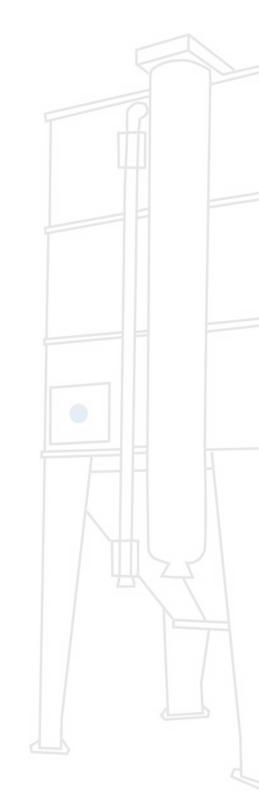
Outdoor modular silo

Clean silo

Mineral silo

Auger silo

Accessories



01 Agro Silo - recognized for its superior quality

Galvanised sections provide long-life durability, ensuring good internal hygiene and optimum silo discharge. The panels can resist high-pressure cleaning.

The modular system is flexible, offering various combinations and the sections are ready for easy on-site assembly. Installation in existing buildings is easy, as all silo parts can pass through a standard doorway.

The silo discharge flanges are 300x300 mm with a shut-off slide and fit BM auger feed units or any customized transition as optional.

The bottom cone is available with 45° or 60° angles. The 45° cone is suitable for easy-flowing materials such as feed pellets, grain and wood pellets. The 60° is the perfect choice for flow challenged materials.

The standard leg length is allowing most standard feed system inlets and augers to be fitted under the silo. If a different discharge height is required, the silo can be delivered with another set of legs. Standard legs are ranging from 100 cm to 300 cm in increments of only 10 cm.

Standard equipment - The Agrosilo is supplied with an inspection door, inspection window, a manually operated shut-off slide and a steel cover.

Injection unit complete with tanker connection flange, piping, filter box and filter bag can also be supplied with the silo as standard.

Optional equipment as level sensors, vibrators and connecting pieces for augers and feed system inlets can be delivered.

Applications:

Agrosilo is the perfect choice for bulk storage of your crops such as wheat, barley, oats, but also meal feed or pellets.









*All our silos are industrial design protected.



| Measurements mm | Height m | Contents m³ | Load metre | Indicative installation hours |
|--------------------|-------------|----------------|-------------|-------------------------------|
| 1050 x 1050 | 1.20 - 6.24 | 0.14 - 4.79 | 0.50 | 3.5 - 9 |
| 1300 x 1300 | 1.20 - 6.24 | 0.28 - 7.75 | 0.82 | 3.5 - 9.5 |
| 1550 x 1550 | 1.55 - 6.60 | 0.50 - 11.47 | 0.93 | 3.5 - 11 |
| 2050 x 2050 | 1.56 - 7.10 | 1.23 - 21.29 | 1.26 | 4 - 15 |
| 2550 x 2550 | 1.86 - 7.60 | 2.45 - 34.49 | 1.60 - 2.65 | 6 - 21 |
| 3000 x 3000 | 2.06 - 7.90 | 4.06 - 49.42 | 2.10 - 3.15 | 6 - 22 |

^{*}All rights reserved.



02 Modular Silo - the original

Galvanised sections provide long-life durability, ensuring good internal hygiene and optimum silo discharge. The panels can resist high-pressure cleaning.

The modular system is flexible, providing various combinations and the sections are ready for easy on-site assembly.

Installation in existing buildings is easy, as all silo parts can pass through a standard doorway.

Injection unit complete with connection flange, piping, filter box and filter bag can be supplied with the silo or easily fitted later.

The bottom cone is available with two different angles. The 45° cone is suitable for easy-flowing materials. The discharge measures 300x300 mm and has one shut-off slide. The 60° cone is the perfect choice for materials with flow challenges such as mixed feed and soybean meal. The discharge flange is 500x500 mm and have two shut-off slides measuring 250x500mm.

The leg length allows most standard feed system inlets and augers to be fitted under the silo. The discharge height can be adjusted as required using our full range of extension legs.

Standard equipment offers an inspection hatch with window, a manually operated shut-off slide and a steel cover.

Injection unit complete with tanker connection flange, piping, filter box and filter bag can also be supplied with the silo as standard

Optional equipment as reinforced cover, quardrails, level sensors, load cells with display, vibrators and connecting pieces for augers and feed system inlets can be delivered.

Applications:

The BM modular silo is the perfect choice for bulk storage of cereals, granulates, meal feed, pellets and more.





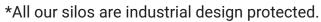












^{*}All rights reserved.



| Measurements mm | Height m | Contents m³ | Load metre | Indicative installation hours |
|--------------------|--------------|----------------|-------------|-------------------------------|
| 1050 x 1050 | 1.27 - 5.04 | 0.14 - 3.40 | 0.50 | 3.5 - 9.5 |
| 1300 x 1300 | 1.39 - 5.04 | 0.18 - 4.56 | 0.81 | 3.4 - 10 |
| 1550 x 1550 | 1.57 - 5.34 | 0.50 - 8.24 | 0.93 | 3.5 - 12 |
| 2050 x 2050 | 1.80 - 10.88 | 1.23 - 35.56 | 1.00 | 6 - 17 |
| 2550 x 2550 | 2.05 - 12.02 | 2.45 - 60.91 | 1.60 - 2.65 | 7 - 24 |
| 3000 x 3000 | 2.06 - 12.40 | 4.06 - 86.35 | 2.10 - 3.15 | 7 - 36.5 |





03 Outdoor Modular Silo - for severe conditions

Galvanised sections offer long-life durability, ensuring good internal hygiene and optimum silo discharge. The panels can resist high-pressure cleaning. The silos are also available in stainless steel.

All of the silo's side panels have external flanges with downfolded edges that seals the horizontal joints. The flanges and the heavy duty rubber filler strips ensure that the silo is completely sealed.

45° roof with an efficient cyclone and injection pipe is standard. The cyclone top venting unit is protected by a rain cap. The silo is also available without the injection system, when filled using mechanical conveying systems.

The bottom cone is available with two different angles. The 45° cone is suitable for easy-flowing materials. The discharge flange is 300x300 mm and supplied with one shut-off slide. The 60° cone is ideal for materials with flow challenges. The discharge flange is 500×500 mm and has two 250x500mm shut-off slides.

By using the two outlets alternately you can ensure that old materials are never left behind in the silo.

The leg length can be adapted to allow most feed system inlets and augers to be fitted under the silo. The discharge height can be adjusted as required through our full range of extension legs.

Standard equipment - Injection pipe, injection connection flange, cyclone with rain cap or vent pipe, inspection door with window, manually operated shut-off slide and expansion bolts for fastening to the base.

Applications:

BM Outdoor Modular Silo is the perfect choice for bulk storage of your dry materials such as wheat, barley, oats, meal feed or pellets.















- *All our silos are industrial design protected.
- *All rights reserved.

Product assortment:

| Measurements mm | Height m | Contents m³ | Load metre | Indicative installation hours |
|--------------------|--------------|----------------|-------------|-------------------------------|
| 2550 x 2550 | 2.95 - 13.30 | 4.90 - 59.58 | 1.60 - 2.65 | 9.5 - 27.5 |
| 3000 x 3000 | 3.31- 14.13 | 8.06 - 85.06 | 2.10 - 3.15 | 9.5 - 38 |

Other silo sizes and models can be delivered for outdoor conditions on request.



terial flow.

Galvanised - all panel sections are galvanised to ensure long life durability. The smooth steel panels ensure good internal hygiene and optimum silo discharge. The panels are resistant to high-pressure cleaning.

The modular system provides a wide range of combinations which can easily be adapted to your needs and space. Each module is made of metal sheets, easy to install on-site. Additional sections can be added to increase the volume.

Installation in existing buildings is easy, as all silo parts can pass through a standard doorway.

The bottom cone of C-100, C-125 and C-150 is 60° with an outlet flange of 300x300mm.

C-200, C-250 and C-300 are available with 45° and 60° cone. Outlet flange is 300x300 by 45° cone and 500x500 by 60° cone.

Standard equipment – The Clean Silos are supplied with a split steel cover which ensures easy connection to filling equipment in the center of the cover.

Optional equipment as motorized slide gate, injection unit, level sensors, load cells with display, vibrators and connecting pieces for augers and feed system inlets can be offered.

Applications:

The Clean Silo is a generation of silos, created with the purpose to cover different needs in the market, offering an efficient and optimised discharge of the silo with no residues left behind.















*All our silos are industrial design protected.

Product assortment for Clean 100 -150/200 - 300

| Measurements mm | Height m | Contents m³ | Load metre | Indicative installation hours |
|--------------------|-------------|----------------|------------|-------------------------------|
| 1080 x 1080 | 1.25 - 6.05 | 0.25- 4.65 | 0.50 | 3.5 - 9.5 |
| 1330 x 1330 | 1.25 - 6.05 | 0.5- 7.46 | 0.81 | 3.5 - 10 |
| 1580 x 1580 | 1.55- 6.35 | 0.87 - 10.95 | 0.93 | 3.5 - 12 |

| Measurements mm | Height m | Contents m³ | Load metre | Indicative installation hours |
|--------------------|--------------|----------------|-------------|----------------------------------|
| 2125 x 2125 | 1.79 - 10.68 | 1.23- 34.91 | 1.26 | 6 - 21 |
| 2711 x 2711 | 2.05 - 8.85 | 2.45- 42.01 | 1.77 | 7 - 26 |
| 3147 x 3147 | 2.06 - 10.26 | 4.02 - 66.93 | 2.10 - 3.15 | 7 - 32 |

Clean Silo 100 - 150

Clean Silo 200 - 300

^{*}All rights reserved.

05 Mineral Silo - the solid one

Hot-dip galvanised long-lasting metal sheets sections are standard in this silo. The smooth steel plates ensure excellent hygiene and optimum emptying of the silo. A high-pressure cleaner can be used for cleaning the plates. The silo is also available in stainless steel.

The modular system guarantees a high level of adaptability through a wide range of combinations improving space issues, and are easy to assemble on site.

Installation in existing buildings is smooth as all parts of the silo can pass a standard door opening.

The bottom cone is available with a 60° inclination and with full-height partition walls. The outlet measures 300x300mm and has two slide gates in stainless steel of 150x300mm. By using the two slides in turn, you can ensure a full discharge of your material.

The leg length is adapted to allow most augers to be installed below the silo. Silos with other outlet heights can be delivered on request.

Standard equipment – the silo is supplied with an inspection hatch in the cover, manually operated slide gate, a steel cover and complete injection with tanker flange, pipes, filter box and filter bag.

Accessories such as level sensor, vibrator and transitions for lift stations and auger inlets can be ordered.

Applications:

The Mineral silo is designed for storage of powders and granulets with a density of up to 1100 kg/m³.







*All our silos are industrial design protected.



| Measurements mm | Height m | Contents m³ | Load metre | Indicative installation hours |
|--------------------|-------------|----------------|------------|-------------------------------|
| 1600 x 1600 | 2.20 - 5.20 | 2.17 - 9.12 | 1.26 | 7 - 17 |
| 2018 x 2018 | 2.84 - 5.39 | 4.69 - 13.65 | 1.26 | 7 - 17 |

^{*}All rights reserved.



06 Auger Silo - for difficult materials

The auger silo is modular and share not only components with the BM Modular silo, but also advantages such as long service life, galvanized plate sections, many combination options and good hygiene.

Installation in existing buildings is easy as all parts of the silo can pass through a standard door opening.

The trough auger is open along the section length. The auger flight has two different pitches to allow uniform discharge.

The Q-16 outlet of the trough auger is located outside the silo, so that the contents only flow when the auger is running. The auger is powered by a heavy duty worm gear motor, operating at a standard speed of 93 RPM. A wide range of worm gear motors allow you to change the auger capacity.

The agitator can be mounted for particularly difficult materials. A separate worm gear motor is driving the Agitator making sure that the agitator only runs when nessesary.

The leg length has been adjusted to allow trough augers and screw conveyors to be mounted under the silo discharge. Naturally, the outlet height can be changed as required using our wide range of extension legs.

Standard equipment - the auger discharge silo is supplied with an inspection door, inspection glass, steel cover and trough auger with worm gear motor. The silo can also as standard be supllied with injection unit complete with tanker lorry connection flange, piping, filter box and filter bag.

Optional equipment as agitator, level sensors, vibrators and connecting pieces for augers and feed system inlets, etc can be ordered.

Applications:

Auger discharge silo allows optimum emptying efficiency of light materials that often cause bridging. The system is designed with two different pitches to allow uniform discharge.









^{*}All rights reserved.



| Measurements mm | Height m | Contents m³ | Load metre | Indicative installation hours |
|--------------------|-------------|----------------|-------------|-------------------------------|
| 1050 x 1050 | 1.39 - 4.91 | 0.34 - 3.50 | 0.50 | 5 - 11 |
| 1300 x 1300 | 1.52 - 5.04 | 0.46 - 5.50 | 0.81 | 5 - 12 |
| 1550 x 1550 | 1.94 - 5.46 | 1.27 - 8.67 | 0.93 | 5 - 13 |
| 2050 x 2050 | 2.28 - 5.82 | 3.15 - 16.55 | 1.00 | 7 - 18.5 |
| 2550 x 2550 | 2.68 - 7.72 | 6.29 - 36.53 | 1.60 - 2.65 | 9 - 25 |
| 3000 x 3000 | 3.05 - 8.09 | 10.47 - 52.79 | 2.10 - 3.15 | 9 - 32 |







07 Accessories - adaptation to your needs

We offer a wide range of silo accessories that allow to designing a silo solution in accordance with your project needs. All our BM's features are designed to offer unmatched durability and a trouble-free performance to your silos.

- Pipes
- Clips
- Outlets
- Tanker flanges
- Cyclone
- Inlets
- Inspection door
- Slide gates
- Bends
- · Ladder, catwalk and guardrail

- Display
- Cables
- Load cells
- Levels control
- Vibrators
- Transitions
- Cover plates
- Sealer
- · Diverters with motor and auxiliary switch
- Filter bags















^{*} For a detailed description of your desired features, please check our silo catalogue or contact our sales team.



Our sales team with many years of professional experience



Knud Rughave
Director Sales & Marketing
knr@bmsilo.com
+45 30 35 77 85



Carsten D. Kristensen Area Sales Manager carsten@bmsilo.com +45 96 13 50 03



James Olsen Area Sales Manager james@bmsilo.com +45 96 13 50 67



Kenneth Rasmussen Area Sales Manager kenneth@bmsilo.com +45 96 13 50 02



Mia Quade Kristensen Area Sales Manager mia@bmsilo.com +45 96 13 50 60

















